1 - RequiredBy clicking "I agree" below, you are consenting to participate in this survey. If you do not agree to participate, please navigate out of this survey by clicking the "X" on the upper survey tab (EvauationKIT).

Response Option		Weight	Frequency	Percent		Perc	ent Res	onses	
I agree		(1)	214	100.00%					
		,			-				
					0	25	50	75	100
Response Rate									
214/661 (32.38%)									

2 - What is your current employee status?									
Response Option	Weight	Frequency	Percent		Perc	ent Re	spons	es	
Full-time Staff	(1)	162	76.06%						
Part-time Staff	(2)	5	2.35%						
Tenured Faculty	(3)	24	11.27%						
Tenured Track	(4)	17	7.98%						
Non-Tenure Track Faculty	(5)	5	2.35%						
				0	25	50	7	5	100
Response Rate									
213/661 (32.22%)									

3 - How would you best describe your current gender identity?													
Response Option	Weight	Frequency	Percent		Perce	nt Resp	onses						
Female	(1)	104	48.83%										
Male	(2)	103	48.36%										
Non-binary	(3)	1	0.47%	1									
Something else (please specify below)	(4)	2	0.94%	1									
Prefer not to disclose	(5)	3	1.41%	ı									
				0	25	50	75	100	Question				
Response Rate													
213/661 (32.22%)													

4 - Are you Hispanic	or Latino?										
Response Option	sponse Option		Weight	Frequency	Percent		Percent Responses				
No			(1)	161	76.67%						
Yes			(2)	49	23.33%						
		•									
						0	25	50	75	100	
Response Rate											
210/661 (31.77%)											

5 - Which best describes your gende	Which best describes your gender identity?														
Response Option	Weight	Frequency	Percent		Perce	ent Resp	onses								
Woman	(1)	103	48.36%												
Man	(2)	103	48.36%												
Transgender woman	(3)	0	0.00%	1											
Transgender man	(4)	1	0.47%	1											
Genderqueer or gender non-conforming	j (5)	2	0.94%	1											
Questioning	(6)	0	0.00%	1											
Not listed	(7)	0	0.00%	1											
Decline to state	(8)	4	1.88%	ı											
	•			0	25	50	75	100	Question						
Response Rate							·								
213/661 (32.22%)						-	-								

6 - What is your race (as you define it)? Se	What is your race (as you define it)? Select one or more.												
Response Option	Weight	Frequency	Percent		Perc	ent Resp	oonses						
American Indian or Alaskan Native	(1)	7	3.52%										
Asian	(2)	11	5.53%										
Black or African American	(3)	2	1.01%										
Native Hawaiian or Other Pacific Islander	(4)	0	0.00%]									
White	(5)	185	92.96%										
				0	25	50	75	100					
Response Rate 199/661 (30.11%)													

7 - In the past 12 months, how often did someone at work:
Make unwanted attempts to establish a sexual relationship with you, or engage in sexual activities with you, despite your efforts to discourage these attempts express disinterest?

•										
Response Option		Weight	Frequency	Percent		Perc	ent Res	ponses		
Never		(1)	208	97.65%						
Once		(2)	1	0.47%	1					
Once a Month or Less		(3)	1	0.47%						
Two-Three Times a Mo	nth	(4)	2	0.94%	١					
Once a Week or More		(5)	1	0.47%]					
One or More Times a D	ay	(6)	0	0.00%	1					
					0	25	50	75	100	Question
Response Rate		<u> </u>		•						
213/661 (32.22%)										

7 - In the past 12 months, how often did someone at work: Make you feel like you were being bribed with some sort of reward or special treatment to engage in sexual behavior? **Response Option** Weight Frequency Percent **Percent Responses** Never (1) 209 99.05% Once (2) 0 0.00% Once a Month or Less (3) 1 0.47% Two-Three Times a Month (4) 0 0.00% Once a Week or More 0.47% 1 (5) One or More Times a Day 0 0.00% (6) 25 Question 50 75 100 Response Rate 211/661 (31.92%)

7 - In the past 12 months, how often did	omeone at	work:										
Make you feel threatened with some sort of retaliation for not being sexually cooperative (e.g., by mentioning an upcoming review)?												
Response Option	Weight	Frequency	Percent		Perc	ent Resp	onses					
Never	(1)	211	99.53%									
Once	(2)	0	0.00%	1								
Once a Month or Less	(3)	0	0.00%	1								
Two-Three Times a Month	(4)	0	0.00%	1								
Once a Week or More	(5)	1	0.47%	1								
One or More Times a Day	(6)	0	0.00%	1								
	•			0	25	50	75	100	Question			
Response Rate												
212/661 (32.07%)				-	•	-						

Touch you in a way that made you fee	l uncomfortab	le?							
Response Option	Weight	Frequency	Percent		Perc	ent Resp	onses		
Never	(1)	206	97.17%						
Once	(2)	2	0.94%	1					
Once a Month or Less	(3)	3	1.42%	1					
Two-Three Times a Month	(4)	0	0.00%						
Once a Week or More	(5)	1	0.47%						
One or More Times a Day	(6)	0	0.00%						
				0	25	50	75	100	Question

8 - In the past 12 months	- In the past 12 months, how often did someone at work													
Repeatedly tell sexist stories or jokes that were offensive to you?														
Response Option			Weight	Frequency	Percent		Perc	ent Resp	onses					
Never			(1)	182	85.85%									
Once			(2)	3	1.42%	1								
Once a Month or Less			(3)	19	8.96%									
Two-Three Times a Month	1		(4)	5	2.36%									
Once a Week or More			(5)	1	0.47%									
One or More Times a Day			(6)	2	0.94%	1								
		•				0	25	50	75	100	Question			
Response Rate			·					·	·					
212/661 (32.07%)														

8 - In the past 12 months, how often did so	8 - In the past 12 months, how often did someone at work													
Make offensive remarks about your appearance, body, or sexual activities?														
Response Option	Weight	Frequency	Percent		Per	cent Resp	onses							
Never	(1)	194	91.51%											
Once	(2)	8	3.77%											
Once a Month or Less	(3)	4	1.89%											
Two-Three Times a Month	(4)	4	1.89%	ı										
Once a Week or More	(5)	1	0.47%											
One or More Times a Day	(6)	1	0.47%											
				0	25	50	75	100	Question					
Response Rate														
212/661 (32.07%)	·				·			, and the second						

8 - In the past 12 month	ns, how of	ten did son	neone at	work							
Refer to people of your	gender in	insulting o	or offens	ive terms?							
Response Option			Weight	Frequency	Percent		Perc	ent Resp	onses		
Never			(1)	180	84.91%						
Once			(2)	11	5.19%						
Once a Month or Less			(3)	13	6.13%						
Two-Three Times a Mon	th		(4)	2	0.94%	ı					
Once a Week or More			(5)	4	1.89%	ı					
One or More Times a Da	ıy		(6)	2	0.94%	ı					
						0	25	50	75	100	Question
Response Rate											
212/661 (32.07%)	·						•		•		

8 - In the past 12 months, how often did s	omeone at	work							
Put you down or act in a condescending	way toward	l you because	of your ger	der?					
Response Option	Weight	Frequency	Percent		Perc	ent Resp	onses		
Never	(1)	181	84.98%						
Once	(2)	6	2.82%						
Once a Month or Less	(3)	15	7.04%						
Two-Three Times a Month	(4)	5	2.35%						
Once a Week or More	(5)	3	1.41%	ı					
One or More Times a Day	(6)	3	1.41%	1					
				0	25	50	75	100	Question
Response Rate						·		·	
213/661 (32.22%)				Ť	·	•			

9 - In the past 12 months, have you exp	erienced any	of the follow	ing behavior	s?					
I was subjected to negative, or offensive	e, comments	or remarks.							
Response Option	Weight	Frequency	Percent		Perc	ent Resp	onses		
Never	(1)	167	78.77%						
Once	(2)	18	8.49%						
Once a Month or Less	(3)	13	6.13%						
Two-Three Times a Month	(4)	6	2.83%						
Once a Week or More	(5)	3	1.42%	ı					
One or More Times a Day	(6)	5	2.36%						
				0	25	50	75	100	Question
Response Rate									
212/661 (32.07%)									

9 - In the past 12 months, have you exp	perienced any	of the follow	ing behavior	rs?					
I was subjected to offensive jokes.									
Response Option	Weight	Frequency	Percent		Perc	ent Res	oonses		
Never	(1)	174	82.86%						
Once	(2)	13	6.19%						
Once a Month or Less	(3)	15	7.14%						
Two-Three Times a Month	(4)	4	1.90%	ı					
Once a Week or More	(5)	3	1.43%	ı					
One or More Times a Day	(6)	1	0.48%						
				0	25	50	75	100	Question
Response Rate									
210/661 (31.77%)									

I was touched in a way that made me	feel uncomfort	able.							
Response Option	Weight	Frequency	Percent		Perc	ent Resp	onses		
Never	(1)	205	96.70%						
Once	(2)	3	1.42%	1					
Once a Month or Less	(3)	3	1.42%	1					
Two-Three Times a Month	(4)	0	0.00%	1					
Once a Week or More	(5)	1	0.47%	1					
One or More Times a Day	(6)	0	0.00%	1					
	•			0	25	50	75	100	Question

	Perc	cent Res _l	ponses		
Never (1) 210 99.53% Once (2) 0 0.00% Once a Month or Less (3) 1 0.47% Two-Three Times a Month (4) 0 0.00%	Perd	cent Res	ponses		
Once (2) 0 0.00% Once a Month or Less (3) 1 0.47% Two-Three Times a Month (4) 0 0.00%					
Once a Month or Less (3) 1 0.47% Two-Three Times a Month (4) 0 0.00%					
Two-Three Times a Month (4) 0 0.00%					
Once a Week or More (5) 0 0.00%	1				
(0)					
One or More Times a Day (6) 0 0.00%					
	0 25	50	75	100	Question

10 - If you were a victim of one of the above behaviors in the previous question, please indicate whether you believe the behavior was based on your sexual orientation or gender identity.												
Response Option	Weight	Frequency	Percent		Perc	ent Resp	onses					
No	(1)	46	22.01%									
Yes	(2)	19	9.09%									
This question does not apply to me	(0)	144	68.90%									
	•			0	25	50	75	100	Question			
Response Rate												
209/661 (31.62%)												

Response Option	We	ight	Frequency	Percent		Perce	ent Resp	onses		
No	(1)	176	83.02%						
Yes	(1	2)	36	16.98%		l				
					=					
					0	25	50	75	100	Question
Response Rate										
212/661 (32.07%)										

12 - Since you answered yes on the previo basis of your:	us questi	on related to	being subjec	ted to	inappı	ropriate b	ehavior,	, indicat	e whether you believe the behavior was on the
Response Option	Weight	Frequency	Percent		Per	cent Resp	onses		
Gender	(1)	17	51.52%						
Sexual Orientation	(2)	0	0.00%						
Gender Identity	(3)	1	3.03%						
Race or Ethnicity	(4)	3	9.09%						
Religion	(5)	2	6.06%						
Disability	(6)	0	0.00%						
Other (please specify below in comment box)	(7)	10	30.30%						
				0	25	50	75	100	
Response Rate									
33/661 (4.99%)									

13 - In the last 12 months has anyone done the following to you either in person or by phone, text message, e-mail, or social media? Please include things regardless of where they happened.

Made sexual advances, gestures, comments, or jokes that were unwelcome to you

Response Option		Weight	Frequency	Percent		Perc	ent Resp	onses		
No		(1)	168	95.45%						
Yes		(2)	6	3.41%						
Yes, Multiple times		(3)	2	1.14%	1					
					0	25	50	75	100	Question
Response Rate						·	·			
176/661 (26.63%)										

13 - In the last 12 months has anyone done the following to you either in person or by phone, text message, e-mail, or social media? Please include things regardless of where they happened.

Flashed or exposed themselves to you without your consent

Response Option	Weight	Frequency	Percent		Perc	ent Res	ponses		
No	(1)	176	100.00%						
Yes	(2)	0	0.00%						
Yes, Multiple times	(3)	0	0.00%						
				0	25	50	75	100	Question
Response Rate									
176/661 (26.63%)									

13 - In the last 12 months has anyone done the following to you either in person or by phone, text message, e-mail, or social media? Please include things regardless of where they happened.

Showed or sent you sexual pictures, photos, or videos that you didn't want to see

Response Option		Weight	Frequency	Percent		Perc	ent Res	ponses		
No		(1)	171	98.28%						
Yes		(2)	1	0.57%	1					
Yes, Multiple times		(3)	2	1.15%	1					
					0	25	50	75	100	Question
Response Rate										
174/661 (26.32%)										

13 - In the last 12 months has anyone done the following to you either in person or by phone, text message, e-mail, or social media? Please include things regardless of where they happened.

Showed or sent sexual photos/videos of you or spread sexual rumors about you that you didn't want shared

Response Option	Weight	Frequency	Percent		Perc	ent Resp	onses		
No	(1)	175	100.00%						
Yes	(2)	0	0.00%						
Yes, Multiple times	(3)	0	0.00%						
				0	25	50	75	100	Question
Response Rate									
175/661 (26.48%)									

13 - In the last 12 months has anyone done the following to you either in person or by phone, text message, e-mail, or social media? Please include things regardless of where they happened.

Watched or took photos/videos of you when you were nude or having sex, without your consent

•	•	•		<u> </u>		•				
Response Option		Weight	Frequency	Percent		Perc	ent Res	oonses		
No		(1)	172	100.00%						
Yes		(2)	0	0.00%						
Yes, Multiple times		(3)	0	0.00%						
					0	25	50	75	100	Question
Response Rate										
172/661 (26.02%)			•	•	-			_		

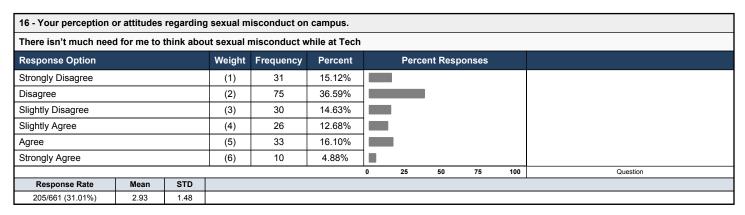
14 - In the last 12 months has anyone had sexual contact with you by threatening to tell lies, end your relationship, or spread rumors about you; making promises you knew or discovered were untrue; or continually verbally pressuring you after you said you didn't want to?

Response Option			Weight	Frequency	Percent		Perc	ent Resp	onses		
No			(1)	213	99.53%						
Yes			(2)	1	0.47%	1					
						_					
						0	25	50	75	100	Question
Response Rate	Mean	STD									
214/661 (32.38%)	1.00	0.07									

15 - How many separa	ate incident	s of unwa	nted sexu	al contact ha	ve you expe	rienced ir	n the	past 12	months	?	
Response Option			Weight	Frequency	Percent		Perce	ent Resp	onses		
0 incidents			(1)	1	100.00%						
1 incident			(2)	0	0.00%	1					
2 incidents			(3)	0	0.00%	1					
3 incidents			(4)	0	0.00%						
4 incidents			(5)	0	0.00%						
5 or more incidents			(6)	0	0.00%	1					
			•			0 :	25	50	75	100	Question
Response Rate	Mean	STD									
1/661 (0.15%)	1.00	0.00									

l don't think sexual n	nisconduct i	s a proble	em at Tech	1							
Response Option			Weight	Frequency	Percent		Perc	ent Resp	onses		
Strongly Disagree			(1)	14	6.76%						
Disagree			(2)	44	21.26%						
Slightly Disagree			(3)	52	25.12%						
Slightly Agree			(4)	37	17.87%		ı				
Agree			(5)	47	22.71%						
Strongly Agree			(6)	13	6.28%						
			•			0	25	50	75	100	Question

16 - Your perception	or attitudes	regarding	sexual m	isconduct on	campus.						
I don't think there is r	nuch I can d	do about s	exual mis	conduct on t	his campus						
Response Option											
Strongly Disagree			(1)	33	15.87%		l				
Disagree			(2)	83	39.90%						
Slightly Disagree			(3)	29	13.94%						
Slightly Agree			(4)	34	16.35%						
Agree			(5)	18	8.65%						
Strongly Agree			(6)	11	5.29%						
						0	25	50	75	100	Question
Response Rate	Mean	STD									
208/661 (31.47%)	2.78	1.41									



Tech appears safer t	nan other co	llege cam	puses I k	now about							
Response Option			Weight	Frequency	Percent		Perc	ent Res _l	ponses		
Strongly Disagree			(1)	8	3.90%						
Disagree			(2)	18	8.78%						
Slightly Disagree			(3)	20	9.76%						
Slightly Agree			(4)	67	32.68%						
Agree			(5)	74	36.10%			1			
Strongly Agree			(6)	18	8.78%						
			•			0	25	50	75	100	Question

17 - I believe my peer	s at work w	ould appr	ove of bel	naviors listed	below						
Having many sexual	partners										
Response Option			Weight	Frequency	Percent		Per	cent Re	sponse	s	
Strongly Disagree			(1)	67	33.67%						
Disagree			(2)	53	26.63%						
Slightly Disagree			(3)	39	19.60%						
Slightly Agree			(4)	27	13.57%						
Agree			(5)	8	4.02%						
Strongly Agree			(6)	5	2.51%						
						0	25	50	75	100	Question
Response Rate	Mean	STD									
199/661 (30.11%)	2.35	1.31					•	,	•		

Telling stories about	sexual expe	riences									
Response Option			Weight	Frequency	Percent		Percer	nt Resp	onses		Means
Strongly Disagree			(1)	97	47.78%		_				
Disagree			(2)	70	34.48%						
Slightly Disagree			(3)	12	5.91%						
Slightly Agree			(4)	9	4.43%						
Agree			(5)	11	5.42%						
Strongly Agree			(6)	4	1.97%	ı					
				'		0	25	50	75	100	Question

17 - I believe my peer	s at work w	ould appr	ove of bel	naviors listed	below						
Getting someone dru	nk or high t	o have se	x with the	m							
Response Option			Weight	Frequency	Percent		Per	cent Resp	onses		
Strongly Disagree			(1)	154	75.86%						
Disagree			(2)	41	20.20%						
Slightly Disagree			(3)	4	1.97%						
Slightly Agree			(4)	1	0.49%	1					
Agree			(5)	1	0.49%	1					
Strongly Agree			(6)	2	0.99%	ı					
			•			0	25	50	75	100	Question
Response Rate	Mean	STD									
203/661 (30.71%)	1.33	0.74									

17 - I believe my peer	s at work w	ould appr	ove of bel	naviors listed	below						
Lying to someone in	order to hav	e sex wit	h them								
Response Option			Weight	Frequency	Percent		Perc	ent Res	onses		
Strongly Disagree			(1)	142	69.95%						
Disagree			(2)	50	24.63%						
Slightly Disagree			(3)	3	1.48%	ı					
Slightly Agree			(4)	2	0.99%	1					
Agree			(5)	3	1.48%	ı					
Strongly Agree			(6)	3	1.48%	ı					
			•			0	25	50	75	100	Question
Response Rate	Mean	STD									
203/661 (30.71%)	1.44	0.90								-	

17 - I believe my peer	s at work w	ould appr	ove of bel	naviors listed	below						
Forcing someone to	nave sex										
Response Option			Weight	Frequency	Percent		Per	cent Res	ponses		Means
Strongly Disagree			(1)	166	82.18%						
Disagree			(2)	30	14.85%						
Slightly Disagree			(3)	3	1.49%	1					
Slightly Agree			(4)	2	0.99%	1					
Agree			(5)	0	0.00%	1					
Strongly Agree			(6)	1	0.50%	1					
						0	25	50	75	100	Question
Response Rate	Mean	STD									
202/661 (30.56%)	1.23	0.61		•		,	•		•	•	

17 - I believe my peer	s at work w	ould appr	ove of bel	naviors listed	below						
Using physical force,	such as hit	ting or be	ating, to r	esolve conflic	cts with date	s					
Response Option			Weight	Frequency	Percent		Perc	ent Resp	onses		
Strongly Disagree			(1)	166	81.77%						
Disagree			(2)	30	14.78%						
Slightly Disagree			(3)	2	0.99%	1					
Slightly Agree			(4)	4	1.97%						
Agree			(5)	0	0.00%						
Strongly Agree			(6)	1	0.49%						
						0	25	50	75	100	Question
Response Rate	Mean	STD									
203/661 (30.71%)	1.25	0.65						-		_	·

17 - I believe my peer	s at work w	ould appr	ove of bel	naviors listed	below						
Insulting or swearing	at dates										
Response Option			Weight	Frequency	Percent		Per	cent Res	oonses		
Strongly Disagree			(1)	136	67.66%						
Disagree			(2)	51	25.37%						
Slightly Disagree			(3)	6	2.99%						
Slightly Agree			(4)	3	1.49%	1					
Agree			(5)	3	1.49%	ı					
Strongly Agree			(6)	2	1.00%	1					
						0	25	50	75	100	Question
Response Rate	Mean	STD									
201/661 (30.41%)	1.47	0.88									

17 - I believe my peers	at work w	ould appro	ove of beh	naviors listed	below						
It is alright for someon	ne to hit a d	late in cer	tain situat	tions							
Response Option			Weight	Frequency	Percent		Perc	ent Resp	oonses		
Strongly Disagree			(1)	170	83.74%						
Disagree			(2)	27	13.30%						
Slightly Disagree			(3)	3	1.48%	ı					
Slightly Agree			(4)	1	0.49%						
Agree			(5)	1	0.49%						
Strongly Agree			(6)	1	0.49%						
			•			0	25	50	75	100	Question
Response Rate	Mean	STD									
203/661 (30.71%)	1.22	0.63									

17 - I believe my peer	s at work w	ould appr	ove of bel	naviors listed	below						
Someone you are dat	ing should	have sex	with you v	vhen you wan	t						
Response Option			Weight	Frequency	Percent		Per	cent Res	oonses		
Strongly Disagree			(1)	153	75.37%						
Disagree			(2)	37	18.23%						
Slightly Disagree			(3)	5	2.46%						
Slightly Agree			(4)	3	1.48%	1					
Agree			(5)	2	0.99%	1					
Strongly Agree			(6)	3	1.48%	1					
						0	25	50	75	100	Question
Response Rate	Mean	STD									
203/661 (30.71%)	1.39	0.89						•			

·- ·· ··											
17 - I believe my peer	s at work w	ould appr	ove of ber	naviors listed	below						
When you spend mor	ney on a dat	e, the per	son shoul	d have sex w	ith you in re	turn					
Response Option			Weight	Frequency	Percent		Per	cent Resp	onses		
Strongly Disagree			(1)	161	79.70%						
Disagree			(2)	34	16.83%						
Slightly Disagree			(3)	3	1.49%	1					
Slightly Agree			(4)	2	0.99%	1					
Agree			(5)	1	0.50%						
Strongly Agree			(6)	1	0.50%						
						0	25	50	75	100	Question
Response Rate	Mean	STD									
202/661 (30.56%)	1.27	0.67									

17 - I believe my peer	s at work w	ould appr	ove of bel	naviors listed	below						
You should respond	to a date's o	hallenges	to your c	wn authority	by insulting	them	or putt	ing them	down		
Response Option			Weight	Frequency	Percent		Perc	ent Resp	onses		
Strongly Disagree			(1)	154	76.24%						
Disagree			(2)	37	18.32%						
Slightly Disagree			(3)	7	3.47%						
Slightly Agree			(4)	2	0.99%	1					
Agree			(5)	0	0.00%						
Strongly Agree			(6)	2	0.99%	1					
						0	25	50	75	100	Question
Response Rate	Mean	STD									
202/661 (30.56%)	1.33	0.74									

17 - I believe my peer	s at work w	ould appr	ove of bel	naviors listed	below						
It is alright to physica	ally force a p	erson to	have sex	under certain							
Response Option			Weight	Frequency	Percent		Perc	ent Resp	onses		
Strongly Disagree			(1)	177	87.19%						
Disagree			(2)	22	10.84%						
Slightly Disagree			(3)	2	0.99%	ı					
Slightly Agree			(4)	1	0.49%						
Agree			(5)	0	0.00%						
Strongly Agree			(6)	1	0.49%						
			•			0	25	50	75	100	Question
Response Rate	Mean	STD									
203/661 (30.71%)	1.17	0.54	<u> </u>		•						

The institution would	take the rep	ort seriou	ısly								
Response Option			Weight	Frequency	Percent		Percen	t Resp	onses		
Definitely			(1)	63	30.29%						
Very Probably			(2)	44	21.15%						
Probably			(3)	41	19.71%						
Possibly			(4)	35	16.83%						
Probably Not			(5)	20	9.62%						
Definitely Not			(6)	5	2.40%						
						0	25	50	75	100	Question

The institution would	maintain th	e privacy	of the per	son making t	he report						
Response Option			Weight	Frequency	Percent		Perc	ent Resp	onses		
Definitely			(1)	49	23.56%						
Very Probably			(2)	41	19.71%						
Probably			(3)	50	24.04%						
Possibly			(4)	40	19.23%						
Probably Not			(5)	20	9.62%						
Definitely Not			(6)	8	3.85%						
						0	25	50	75	100	Question

18 - Do you believe To	ech Adminis	stration w	ould resp	ond to report	ed instances	of sex	cual mi	sconduct	?		
The institution would	do its best	to honor	the reques	st of the perso	on about to	go forw	vard wi	th the ca	se		
Response Option			Weight	Frequency	Percent		Perc	ent Resp	onses		
Definitely			(1)	54	26.09%						
Very Probably			(2)	40	19.32%						
Probably			(3)	53	25.60%						
Possibly			(4)	39	18.84%						
Probably Not			(5)	16	7.73%						
Definitely Not			(6)	5	2.42%						
						0	25	50	75	100	Question
Response Rate	Mean	STD									
207/661 (31.32%)	2.70	1.37							-		

18 - Do you believe To	ech Adminis	stration w	ould resp	ond to reporte	ed instances	of sex	cual mi	sconduc	t?		
The institution would	take steps	to protect	the safety	of the perso	n making th	e repo	rt				
Response Option			Weight	Frequency	Percent		Perc	ent Res	oonses		
Definitely			(1)	52	25.00%						
Very Probably			(2)	43	20.67%						
Probably			(3)	38	18.27%						
Possibly			(4)	48	23.08%						
Probably Not			(5)	18	8.65%						
Definitely Not			(6)	9	4.33%						
			•			0	25	50	75	100	Question
Response Rate	Mean	STD									
208/661 (31.47%)	2.83	1.47						<u>-</u>			

18 - Do you believe To	ech Adminis	stration w	ould resp	ond to reporte	ed instances	of sex	xual m	iscond	uct?		
The institution would	support the	person n	naking the	report							
Response Option			Weight	Frequency	Percent		Per	cent Re	esponse	es	
Definitely			(1)	52	25.24%						
Very Probably			(2)	35	16.99%						
Probably			(3)	43	20.87%						
Possibly			(4)	43	20.87%						
Probably Not			(5)	22	10.68%						
Definitely Not			(6)	11	5.34%						
			•			0	25	50	75	i 10	Question
Response Rate	Mean	STD									
206/661 (31.16%)	2.91	1.52		•							

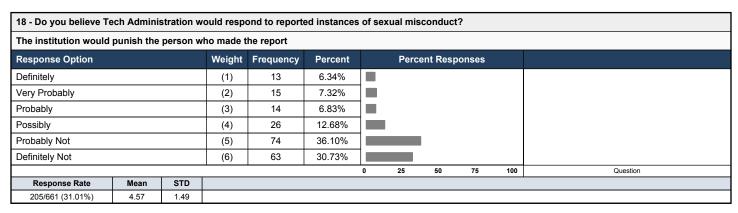
The institution would provide accommodations to support the person (e.g. academic, housing, safety)														
Response Option			Weight	Frequency	Percent		Perc	ent Resp	onses					
Definitely			(1)	45	21.95%									
Very Probably			(2)	39	19.02%									
Probably			(3)	39	19.02%									
Possibly			(4)	40	19.51%									
Probably Not			(5)	34	16.59%									
Definitely Not			(6)	8	3.90%									
						0	25	50	75	100	Question			

18 - Do you believe To	ech Adminis	stration w	ould resp	ond to reporte	ed instances	of sex	cual mi	sconduct	?		
The institution would	take action	to addres	s factors	that may hav	e led to the	sexual	misco	nduct			
Response Option		Weight	Frequency	Percent		Perc	ent Resp	onses			
Definitely			(1)	41	19.81%						
Very Probably			(2)	42	20.29%						
Probably			(3)	41	19.81%						
Possibly			(4)	45	21.74%						
Probably Not			(5)	27	13.04%						
Definitely Not			(6)	11	5.31%						
			•			0	25	50	75	100	Question
Response Rate	Mean	STD									
207/661 (31.32%)	3.04	1.49									

ne institution would handle the report fairly														
Response Option			Weight	Frequency	Percent		Perc	ent Resp	onses					
Definitely			(1)	38	18.45%									
/ery Probably			(2)	45	21.84%									
Probably			(3)	40	19.42%									
Possibly			(4)	48	23.30%									
Probably Not			(5)	28	13.59%									
Definitely Not			(6)	7	3.40%									
			,	'		0	25	50	75	100	Question			

he institution would label the person making the report a troublemaker														
Response Option			Weight	Frequency	Percent		Perc	ent Res	ponses					
Definitely			(1)	20	9.71%									
/ery Probably			(2)	21	10.19%									
Probably			(3)	13	6.31%									
Possibly			(4)	50	24.27%									
Probably Not			(5)	74	35.92%									
Definitely Not			(6)	28	13.59%									
						0	25	50	75	100	Question			

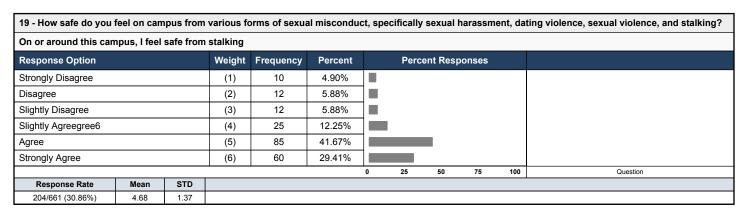
The institution would	have a hard	l time supp	orting th	e person who	made the r	eport					
Response Option			Weight	Frequency	Percent		Perc	ent Resp	onses		
Definitely			(1)	17	8.25%						
Very Probably			(2)	16	7.77%						
Probably			(3)	27	13.11%						
Possibly			(4)	46	22.33%						
Probably Not			(5)	74	35.92%						
Definitely Not			(6)	26	12.62%						
		,				0	25	50	75	100	Question

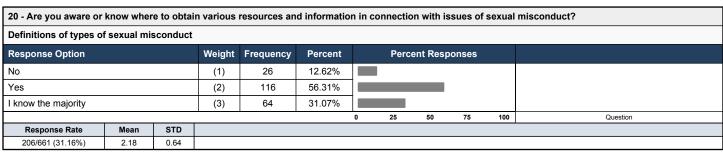


19 - How safe do you	feel on can	pus from	various fo	orms of sexua	l miscondu	ct, spe	cifically	sexual	harassm	ent, da	ting violence, sexual violence, and stalking?
On or around this car	npus, I feel	safe from	sexual ha	rassment							
Response Option			Weight	Frequency	Percent		Perc	ent Res	onses		
Strongly Disagree			(1)	7	3.40%						
Disagree				10	4.85%						
Slightly Disagree			(3)	8	3.88%						
Slightly Agreegree6			(4)	22	10.68%						
Agree			(5)	89	43.20%						
Strongly Agree	•			70	33.98%						
			•			0	25	50	75	100	Question
Response Rate	Mean	STD									
206/661 (31.16%)	4.87	1.25		•			,	•	•	•	

19 - How safe do you	feel on cam	pus from	various fo	orms of sexua	l miscondu	ct, sp	ecifically	sexual	harassm	ent, da	ting violence, sexual violence, and stalking?
On or around this car	npus, I feel	safe from	dating vio	olence							
Response Option			Weight	Frequency	Percent		Perc	ent Res	ponses		
Strongly Disagree			(1)	4	1.96%	ı					
Disagree			(2)	4	1.96%	ı					
Slightly Disagree			(3)	3	1.47%	ı					
Slightly Agreegree6			(4)	17	8.33%						
Agree			(5)	93	45.59%						
Strongly Agree			(6)	83	40.69%						
						0	25	50	75	100	Question
Response Rate	Mean	STD									
204/661 (30.86%)	5.16	1.01									

19 - How safe do you	feel on can	pus from	various fo	orms of sexua	ıl miscondu	ct, spe	cifically	sexual	harassm	ent, da	ting violence, sexual violence, and stalking?
On or around this car	npus, I feel	safe from	sexual vi	olence							
Response Option			Weight	Frequency	Percent		Perc	ent Res	oonses		
Strongly Disagree			(1)	4	1.96%	ı					
Disagree			(2)	6	2.94%						
Slightly Disagree			(3)	5	2.45%						
Slightly Agreegree6			(4)	20	9.80%						
Agree			(5)	90	44.12%						
Strongly Agree				79	38.73%						
			1			0	25	50	75	100	Question
Response Rate	Mean	STD									
204/661 (30.86%)	5.07	1.08			•			•		·	



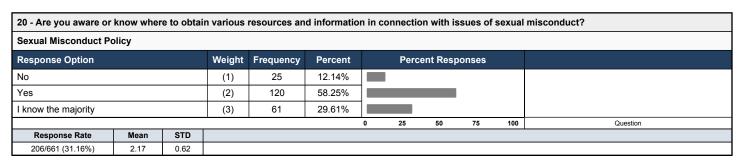


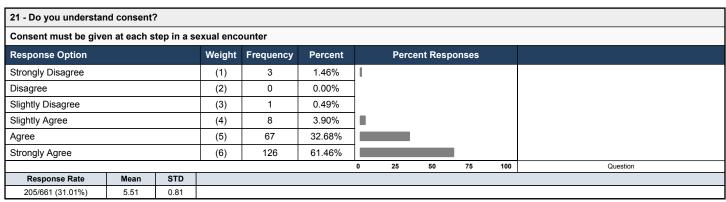
20 - Are you aware or	know wher	e to obtai	n various	resources an	d informatio	n in co	nnectio	n with is	sues of s	sexual	misconduct?
How to report an inci	dent of sexu	ıal miscoi	nduct								
Response Option			Weight	Frequency	Percent		Perce	ent Resp	onses		
No			(1)	31	15.05%						
Yes			(2)	126	61.17%						
I know the majority				49	23.79%						
						0	25	50	75	100	Question
Response Rate	Mean	STD									
206/661 (31.16%)	2.09	0.62									

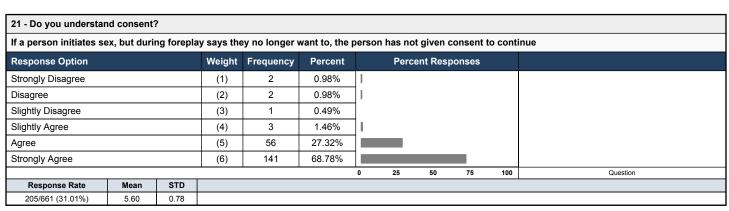
20 - Are you aware or	know wher	e to obtai	n various	rosourcos an	d informatio	n in co	nnect	ion wit	h iee	ues of	e a y i i a l	misconduct?	
								ion wit	11 133	uc3 01	JUNUUI	misconduct:	
Where to go to get help if you or someone you know experiences sexual misconduct Response Option Weight Frequency Percent Percent Responses													
							rei	cent R	espo	IISUS			
No			(1)	31	15.05%	-				_			
Yes			(2)	138	66.99%								
I know the majority			(3)	37	17.96%								
						0	25	50		75	100	Question	
Response Rate	Mean	STD											
206/661 (31.16%)	2.03	0.58											

20 - Are you aware or	know wher	e to obtai	n various	resources an	d informatio	n in con	nectio	n with is	sues of	sexual	misconduct?				
Title IX protections a	Fitle IX protections against sexual misconduct														
Response Option			Weight	Frequency	Percent		Perc	ent Resp	onses						
No			(1)	37	18.05%										
Yes			(2)	114	55.61%										
I know the majority		(3)	54	26.34%											
						0	25	50	75	100	Question				
Response Rate	Mean	STD													
205/661 (31.01%)	2.08	0.66													

20 - Are you aware or	know wher	e to obtai	n various	resources an	d informatio	n in co	nnecti	on with is	ssues of	sexual	misconduct?
How to help prevent s	exual misc	onduct									
Response Option			Weight	Frequency	Percent		Perc	ent Resp	onses		
No			(1)	32	15.53%						
Yes			(2)	117	56.80%						
I know the majority			(3)	57	27.67%						
			•			0	25	50	75	100	Question
Response Rate	Mean	STD	<u> </u>		•	<u> </u>					
206/661 (31.16%)	2.12	0.65									







21 - Do you understa	nd consent	?												
If someone invites yo	someone invites you to their place, they are giving consent for sex													
Response Option			Weight	Frequency	Percent		Perc	ent Resp	onses					
Strongly Disagree			(1)	150	73.17%									
Disagree			(2)	46	22.44%									
Slightly Disagree			(3)	2	0.98%	ı								
Slightly Agree			(4)	4	1.95%									
Agree			(5)	1	0.49%	1								
Strongly Agree			(6)	2	0.98%	ı								
						0	25	50	75	100	Question			
Response Rate	Mean	STD												
205/661 (31.01%)	1.37	0.79												

21 - Do you understar	nd consent	?												
If a person doesn't ph	a person doesn't physically resist sex, they have given consent													
Response Option			Weight	Frequency	Percent		Per	cent Resp	onses					
Strongly Disagree			(1)	133	65.52%									
Disagree			(2)	51	25.12%									
Slightly Disagree			(3)	5	2.46%									
Slightly Agree			(4)	8	3.94%									
Agree			(5)	4	1.97%	ı								
Strongly Agree			(6)	2	0.99%	ı								
			•			0	25	50	75	100	Question			
Response Rate	Mean	STD												
203/661 (30.71%)	1.55	0.99							•	•				

21 - Do you understa	nd consent?	•									
Consent for sex one	time is cons	ent for fu	ture sex								
Response Option			Weight	Frequency	Percent		Per	cent Res	oonses		
Strongly Disagree			(1)	151	74.38%						
Disagree			(2)	41	20.20%						
Slightly Disagree			(3)	2	0.99%	1					
Slightly Agree			(4)	4	1.97%	ı					
Agree			(5)	1	0.49%						
Strongly Agree			(6)	4	1.97%	ı					
						0	25	50	75	100	Question
Response Rate	Mean	STD									
203/661 (30.71%)	1.40	0.91		•	•		•				

21 - Do you understa	nd consent	>												
If you and your sexua	you and your sexual partner are both drunk, you don't have to worry about consent													
Response Option			Weight	Frequency	Percent		Perc	ent Resp	onses					
Strongly Disagree			(1)	153	75.00%									
Disagree			(2)	41	20.10%									
Slightly Disagree			(3)	2	0.98%	1								
Slightly Agree			(4)	4	1.96%	ı								
Agree			(5)	1	0.49%	1								
Strongly Agree			(6)	3	1.47%	ı								
			1			0	25	50	75	100	Question			
Response Rate	Mean	STD												
204/661 (30.86%)	1.37	0.85												

21 - Do you understa	nd consent	?									
Mixed signals can so	metimes me	an conse	nt								
Response Option			Weight	Frequency	Percent		Per	cent Resp	onses		
Strongly Disagree			(1)	119	58.33%						
Disagree			(2)	52	25.49%						
Slightly Disagree			(3)	10	4.90%						
Slightly Agree			(4)	16	7.84%						
Agree			(5)	3	1.47%	ı					
Strongly Agree			(6)	4	1.96%	ı					
			•			0	25	50	75	100	Question
Response Rate	Mean	STD									
204/661 (30.86%)	1.75	1.15									

22 - If you where a vic	tim of sexu	al harassn	nent, stall	king, intimate	partner viol	ence,	or sexu	al assaul	t, did yoı	u tell s	omeone?
Roommate											
Response Option			Weight	Frequency	Percent		Perc	ent Resp	onses		
No			(1)	15	7.61%						
Yes			(2)	8	4.06%						
Not Applicable (N/A)			(0)	174	88.32%						
						0	25	50	75	100	Question
Response Rate								•			
197/661 (29.8%)											

22 - If you where a vio	tim of sexu	al harassm	ent, stall	king, intimate	partner viol	ence, c	or sexua	l assault	, did you	ı tell s	omeone?
Close friend other tha	ın roommat	е									
Response Option			Weight	Frequency	Percent		Perce	nt Resp	onses		
No			(1)	13	6.60%						
Yes			(2)	21	10.66%						
Not Applicable (N/A)			(0)	163	82.74%						
						0	25	50	75	100	Question
Response Rate											
197/661 (29.8%)											

22 - If you where a vic	tim of sexu	al harassn	nent, stall	king, intimate	partner viol	ence, c	r sexua	al assaul	t, did yo	u tell s	omeone?
Romantic partner											
Response Option			Weight	Frequency	Percent		Perc	ent Resp	onses		
No			(1)	12	6.12%						
Yes			(2)	28	14.29%						
Not Applicable (N/A)			(0)	156	79.59%						
						0	25	50	75	100	Question
Response Rate			<u> </u>			<u> </u>		·	·		
196/661 (29.65%)											

22 - If you where a victim of sex	ual harassment, st	alking, intimate	partner vio	lence,	or sexu	al assaul	lt, did yo	u tell s	omeone?
Parent or Guardian									
Response Option	Weigh	t Frequency	Percent		Perc	ent Resp	onses		
No	(1)	19	9.79%						
Yes	(2)	14	7.22%						
Not Applicable (N/A)	(0)	161	82.99%						
				0	25	50	75	100	Question
Response Rate									
194/661 (29.35%)									

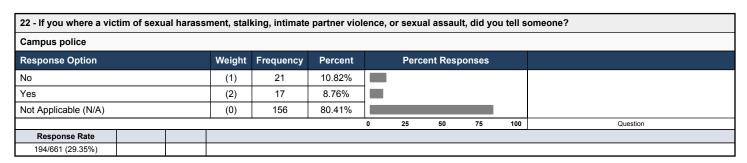
22 - If you where a victir	n of sexu	al harassmo	ent, stall	king, intimate	partner vio	ence, o	or sexu	al assaul	t, did yo	u tell s	omeone?
Other family members											
Response Option			Weight	Frequency	Percent		Perc	ent Resp	onses		
No			(1)	19	9.74%						
Yes			(2)	19	9.74%						
Not Applicable (N/A)			(0)	157	80.51%						
						0	25	50	75	100	Question
Response Rate							<u> </u>			<u> </u>	
195/661 (29.5%)											

22 - If you where a victim of sexual	harassment, stall	king, intimate	partner vio	lence,	or sexu	al assaul	t, did yo	u tell s	omeone?
Doctor/nurse									
Response Option	Weight	Frequency	Percent		Perc	ent Resp	onses		
No	(1)	17	8.72%						
Yes	(2)	16	8.21%						
Not Applicable (N/A)	(0)	162	83.08%						
				0	25	50	75	100	Question
Response Rate						<u> </u>			
195/661 (29.5%)									

22 - If you where a vic	tim of sexu	al harassm	ent, stall	king, intimate	partner vio	lence, c	r sexu	al assaul	t, did yo	u tell s	omeone?
Religious leader											
Response Option			Weight	Frequency	Percent		Perc	ent Resp	onses		
No			(1)	25	12.82%						
Yes			(2)	8	4.10%						
Not Applicable (N/A)			(0)	162	83.08%						
						0	25	50	75	100	Question
Response Rate			<u> </u>							<u> </u>	
195/661 (29.5%)											

22 - If you where a vic	tim of sexu	al harassm	nent, stall	king, intimate	partner viol	ence, c	r sexu	al assaul	t, did you	u tell s	omeone?
Off-campus rape crisi	s center sta	aff									
Response Option			Weight	Frequency	Percent		Perc	ent Resp	onses		
No			(1)	22	11.34%						
Yes			(2)	9	4.64%						
Not Applicable (N/A)			(0)	163	84.02%						
						0	25	50	75	100	Question
Response Rate									<u> </u>		
194/661 (29.35%)											

22 - If you where a vic	tim of sexu	al harassn	nent, stall	king, intimate	partner vio	ence, c	or sexu	al assa	ult, did yo	ou tell s	omeone?
Off-campus counselo	r/therapist										
Response Option			Weight	Frequency	Percent		Perc	ent Res	ponses		
No			(1)	21	10.82%						
Yes			(2)	12	6.19%						
Not Applicable (N/A)			(0)	161	82.99%					1	
						0	25	50	75	100	Question
Response Rate											
194/661 (29.35%)											

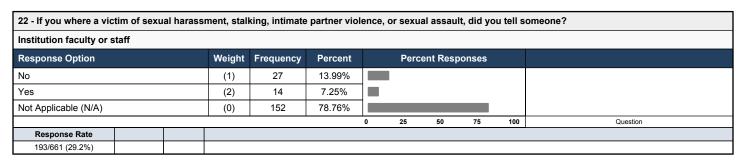


22 - If you where a victim of sexual haras	sment, stal	king, intimate	partner viol	ence, o	or sexu	al assau	lt, did yo	u tell s	omeone?
City/County police									
Response Option	Weight	Frequency	Percent		Perc	ent Resp	onses		
No	(1)	24	12.31%						
Yes	(2)	15	7.69%						
Not Applicable (N/A)	(0)	156	80.00%						
	•			0	25	50	75	100	Question
Response Rate									
195/661 (29.5%)									

22 - If you where a vic	tim of sexu	al harassment,	t, stalk	ing, intimate	partner vio	lence, o	r sexu	al assaul	lt, did yo	u tell s	omeone?
Institution health serv	ices										
Response Option		We	eight	Frequency	Percent		Perc	ent Resp	onses		
No		((1)	27	13.85%						
Yes		(2	(2)	9	4.62%						
Not Applicable (N/A)		(1	(0)	159	81.54%						
		•		•		0	25	50	75	100	Question
Response Rate											
195/661 (29.5%)											

22 - If you where a vic	tim of sexu	al harassm	ent, stall	king, intimate	partner viol	ence, c	r sexu	al assau	lt, did yo	u tell s	omeone?
On-campus counselo	r/therapist										
Response Option			Weight	Frequency	Percent		Perc	ent Resp	onses		
No			(1)	28	14.36%						
Yes			(2)	7	3.59%						
Not Applicable (N/A)			(0)	160	82.05%						
						0	25	50	75	100	Question
Response Rate									<u> </u>		
195/661 (29.5%)											

22 - If you where a vio	tim of sexu	al harassn	nent, stal	king, intimate	partner vio	lence, c	r sexu	ıal assaı	ılt, did yo	ou tell s	omeone?
Supervisor											
Response Option			Weight	Frequency	Percent		Per	ent Res	ponses		
No			(1)	24	12.31%						
Yes			(2)	15	7.69%						
Not Applicable (N/A)			(0)	156	80.00%						
						0	25	50	75	100	Question
Response Rate			·							<u> </u>	
195/661 (29.5%)											



22 - If you where a vic	tim of sexu	al harassı	ment, stall	king, intimate	partner viol	ence,	or sexua	al assaul	t, did yo	u tell s	omeone?
Title IX Coordinator											
Response Option			Weight	Frequency	Percent		Perc	ent Resp	onses		
No			(1)	23	11.79%						
Yes			(2)	13	6.67%						
Not Applicable (N/A)			(0)	159	81.54%						
						0	25	50	75	100	Question
Response Rate						The state of the s		<u> </u>	<u> </u>	The state of the s	
195/661 (29.5%)											

22 - If you where a vic	tim of sexu	al harassment, s	talking, intimate	e partner vio	lence, d	or sexu	ıal assau	lt, did yo	ou tell s	omeone?
EEOC Director										
Response Option		Weig	ht Frequency	Percent		Perc	ent Resp	onses		
No		(1)	26	13.27%						
Yes		(2)	13	6.63%						
Not Applicable (N/A)		(0)	157	80.10%						
				•	0	25	50	75	100	Question
Response Rate			_		<u> </u>		·			
196/661 (29.65%)										

22 - If you where a vict	im of sexu	al harassm	ent, stall	king, intimate	partner viol	ence, o	r sexu	al assaul	t, did yo	u tell s	omeone?
Human Resource Direc	ctor										
Response Option			Weight	Frequency	Percent		Perc	ent Resp	onses		
No			(1)	27	13.92%						
Yes			(2)	11	5.67%						
Not Applicable (N/A)			(0)	156	80.41%						
						0	25	50	75	100	Question
Response Rate								<u> </u>			
194/661 (29.35%)											

Response Option	Weight	Frequency	Percent	Percent Responses	
A stranger	(1)	6	10.71%		
Someone you had seen or heard about but not talked to	(2)	2	3.57%		
An acquaintance, friend of a friend, or someone that you had just met	(3)	13	23.21%		
A professor or teaching assistant	(4)	6	10.71%		
A current or ex friend or roommate	(5)	5	8.93%		
A current or ex dating partner or spouse	(6)	11	19.64%		
Unsure/Don't know	(7)	8	14.29%		
Someone else	(8)	22	39.29%		

24 - Do you consider yourself to be:									
Response Option	Weight	Frequency	Percent		Per	ent Res	ponses		
Heterosexual or straight	(1)	174	86.14%						
Gay or lesbian	(2)	1	0.50%						
Bisexual	(3)	12	5.94%						
Asexual	(4)	2	0.99%	1					
Questioning	(5)	0	0.00%						
Not listed	(6)	1	0.50%						
Decline to state	(7)	12	5.94%						
	•			0	25	50	75	100	Question
Response Rate									
202/661 (30.56%)				•		•		•	

25 - Are you a transge	nder perso	n and/or o	loes your	gender ident	ity differ fro	m wh	at you we	ere assiç	ned at b	irth?
Response Option			Weight	Frequency	Percent		Perc	ent Res _l	oonses	
No			(1)	194	98.48%					
Yes			(2)	3	1.52%	ı				
						0	25	50	75	100
Response Rate										
197/661 (29.8%)										

Comment Response from Question #23

- 23 What type of educational aware program do you feel would be most beneficial for you and your peers related to sex or gender-based discrimination or sexual misconduct?
- Response Rate 74/661 (11.2%)
- don't know
- Anything
- I think both self-defense training and education about consent would be beneficial, such as bringing in Resolve Violence Prevention in New Mexico and sex educators from Self Serve.
- · Short presentation or online training that presents the basics in a simple way we can all remember
- Title IX in the work environment, consent training, social justice training
- · More public presence. Regular emails giving short descriptions of what harassment looks like and where to go if it happens to you. Posters on campus describing where to go and what to do. Assurance that anonymity will be respected by program personnel.

 General Titile IX overview for all employees and Trans 101 for all employees.
- It seems as though This institution only has educational training on subjects like "Sexual Harassment", "Discrimination" annually throughout the year. In my opinion regardless of cost this subject matter should have ongoing training throughout the year. More importantly, Based on my attendance to such training, there should be more attendance from management, administrative leaders and faculty
- · Workshops, pamplets
- The Administration needs to take the concerns of the students and employees seriously. We live in a different world and it's not ok to blow off students who have experienced harassment. It's also not ok to share private information with people with no need to know.
- · for faculty: awareness of academic, scientific, and career gender-based discriimination
- one that teaches self discipline and how to notice when you are being harrassed, stalked, or mistreated
- Survey needs an "Additional Comment" section so I'm using this. My answers reflect that I am older and no longer vulnerable to most of these situations. My answers also reflect what I know to have happened with students on this campus, especially when the accused is high level admin or threatens a lawsuit. Tech protects itself, not faculty, staff or students.
- · This survey is a good start.
- · Clearer guidelines against any sexual relationships between faculty and undergrads, guidelines for relationships with graduate students, etc.
- · Role-playing workshop or entertaining media for students; small discussion groups for staff.
- I think each wave of new employees should have to go to an interactive program about these issues with plenty of examples of what is appropriate and what is not.
- Relaying stories may seem innocent . but they are till offensive. I think this person wouldn't understand why they were offensive. It would have to be explained in avery succinct manner.
- Identifying consent
- Consent
- · I am not sure of what is available
- Annual Mandatory training.
- · sex or gender-based discrimination
- I have heard of incidents outside of my department from colleagues who have witnessed (first hand), male employees grossly and inappropriately behaving around young females (primarily female students) causing obvious distress which gravely concerns and disgusts me. I think a program that clearly identifies what would/could/should be interpreted as sexual harassment and follow with description of consequetial outcomes for this type of behavior. I think these specific employees need to have it ALL spelled out for them.
- something mandatory, role playing experiental
- I think just a general program that covers what to do if something comes up, either something happens to you or someone comes to you, who to refer them to or personally go to for medical and then legal help. I would like a program that doesn't single out women as the only victims of this sort of discrimination and sexual misconduct, but would help anyone who came to them.
- Active and ongoing education for students and proactive awareness of the gender disparity prevalent at Tech as a STEM institution. More visibility for queer students and institutional-provided safe
- Take a online certificate biginning of every semester (watch a video and learn about it, then answer the questions)
- Continuous required training, either in person or on-line. · A seminar
- · Semesterly or yearly seminar or video to raise awaremess of laws, rules, policies, and resources available
- Presentation during orientation as new employee and regular refresher courses.
- short movies that role model the behavior and what to do
- not sure a educational program will help, need the administration of the college to change their mindset...
- · Periodic review of rules, definitions and procedures
- Not sure
- · Safe Zone for all Employees on how to support the LGBTQ community
- · With things changing, it's good to put out the word so we can be more aware of how to handle such changes. Newsletters, handouts, or emails just keep them short.
- · One on one training
- Short videos, short classes, Q&A sessions
- · What the Tech offers
- · outreach, talking more about it publically
- · One that explains current Law, and one that shows current perception about acceptable practices from an statistically significant sample of the population. None (I'm 70 and have been through this many times)

· Assist faculty in understanding the resourses available to student so that faculty can take appropriate action when students disclose information to us.

Page 22 of 22